## For foreign competitors:

For existing accounts, please go to www.knaf.nl



Log in to the system and use the button



to see the status of your "Foreign Competitor Registration".

If you forgot your password, please use "Wachtwoord vergeten". Use your "KNAF -number" and e-mail address to get an e-mail with a new password.

In case of issues, please call +31 (0)88 0047888



## For new accounts:

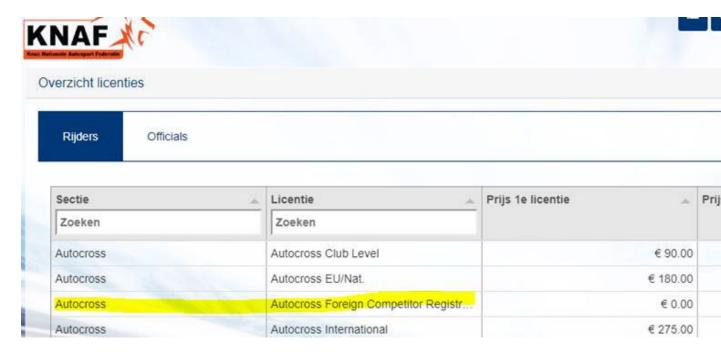
https://mycubus.bettywebblocks.com/knaf/register

Manual after registering for new account

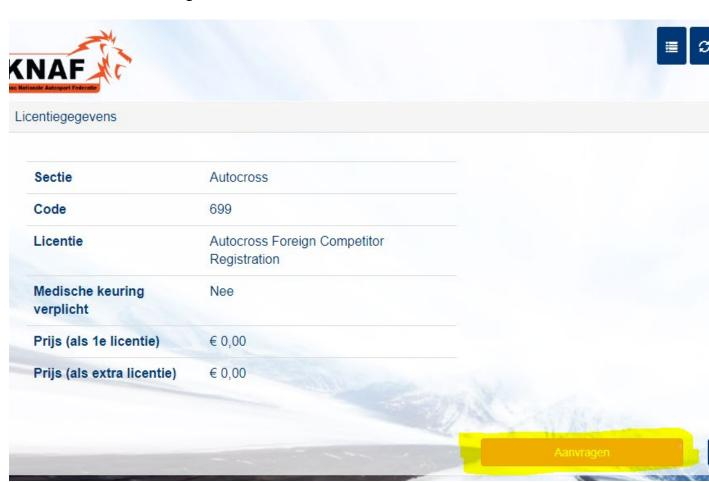
Select the shoppingcart:



In the listed licenses, select Autocross Foreign Competitor Registration:



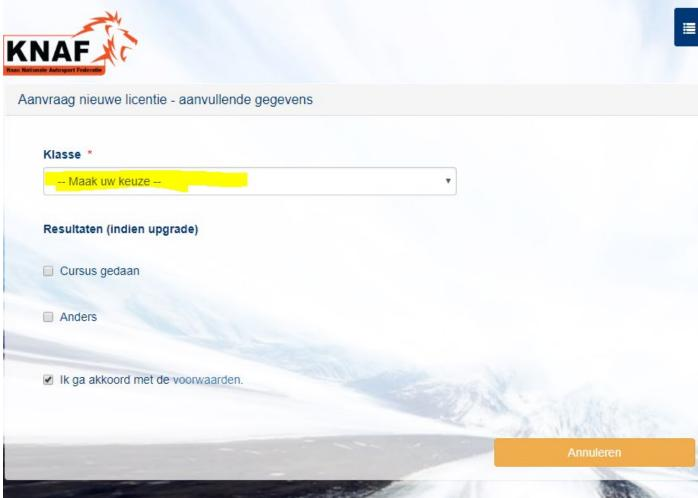
Then select button "Aanvragen"



At selection of the club, select: "Geen Club, Autocross".



Select the class you will compete in. The class will not give any restrictions for the registration, but is necessary for our system.





Select the button "Doorgaan" and confirm with "Doorgaan" to send the request to KNAF. You will see the message as shown below.



Select the OK button to go back to the license overview. You will see your request there.



As soon as KNAF has checked the request, the status will be set to "Actief". You are then ready to register for NK Autocross.

The change of the status can take a few days. Log in to the system to check the status of your request.